


More Precision

eddyNCDT // Inductive sensors based on eddy currents



6

eddyNCDT 3001



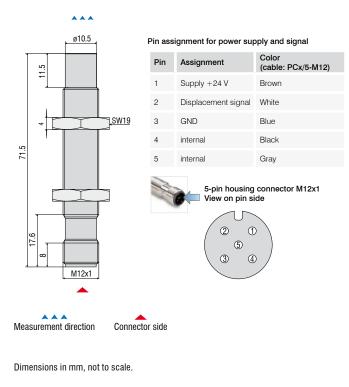
Robust M12 miniature eddy current sensor

The two eddyNCDT 3001 U2 and U4 models are powerful eddy current sensors whose compact dimensions have to date only been reserved for inductive sensors and proximity sensors. These compact sensors come with integrated controller including temperature compensation while offering an excellent price/performance ratio, as well as easy operation. Therefore, the sensors are ideally suited to OEM integration and machine building applications. The temperature-compensated design provides high stability even in fluctuating ambient temperatures. The sensors are factorycalibrated for ferromagnetic and nonferromagnetic materials, which eliminates the need for on-site linearization of the sensor. Its robust design combined with the eddy current measuring principle enables measurements in harsh industrial environments (oil, pressure, dirt). In addition, the eddyNCDT 3001 is suitable for offshore/marine applications (salt water).

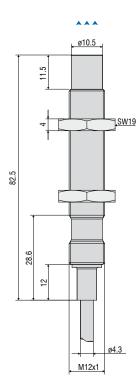
Model		DT3001-U2-A-SA	DT3001-U2-M-SA	DT3001-U4-A-SA	DT3001-U4-M-SA	DT3001-U4-A-Cx	DT3001-U4-M-Cx	
Measuring range		2 mm		4 mm				
Start of measuring range		0.4 mm						
Resolution 1)	$4\mu{ m m}$							
Frequency response (-3dB)	5 kHz							
Linearity	< ±28 µm							
Temperature stability		< 0.6 µm / K < 1.2 µ			um / K			
Temperature compensation	0 +70 °C							
Sensor type	unshielded							
Min. target size (flat)	Ø 48 mm							
Target material 2)		Aluminum	Steel	Aluminum	Steel	Aluminum	Steel	
Supply voltage	12 32 VDC							
Power consumption	0.5 W							
Analog output		0.5 9.5V				0.5 4.5V		
Connection						cable, 5-pin, s: 3/6/9 m		
Temperature range	Storage	-20 +80 °C						
lemperature range	Operation	0 +70 °C						
Shock (DIN EN 60068-2-27)	15 g / 6 ms in 3 axes, 2 directions and 1000 shocks each							
Vibration (DIN EN 60068-2-6)		5 g / 10 500 Hz in 3 axes, 2 directions and 10 cycles each						
Protection class (DIN EN 60529)		IP67 (plugged)				IP67		
Weight		25 g				60 g (3 m) 100 g (6 m) 140 g (9 m)		

 $^{\rm 0}$ RMS noise relates to mid of measuring range at a frequency response of 5 kHz $^{\rm 2}$ Steel: St37 steel DIN1.0037 / aluminum: AlCuMgPb3.1645 / AlMg3

DT3001-U2-SA DT3001-U4-SA



DT3001-U4-Cx



Pin assignment of integrated supply and signal cable

11 5 5				
Assignment	Cable color			
Supply +24 V	Brown			
Displacement signal	Green			
GND	White			
internal	Yellow			
internal	Gray			

eddyNCDT 3001



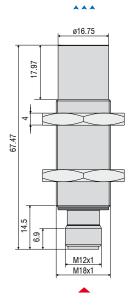
Robust miniature sensors in M18 housing The U6 and U8 models of the eddyNCDT 3001 series are powerful eddy current sensors with integrated controller in an M18 design. Calibrated for ferromagnetic or nonferromagnetic materials, these compact sensors offer measuring ranges of 6 mm or 8 mm.

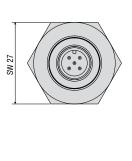
As these sensors are temperature-compensated, they provide high signal stability even in fluctuating ambient temperatures. Due to their robust design, these sensors are used for measurement tasks in harsh, industrial environments.

lodel		DT3001-U6-A-SA	DT3001-U6-M-SA	DT3001-U8-A-SA	DT3001-U8-M-SA			
leasuring range		6	mm	8 mm				
Start of measuring range		0.6	mm	0.8 mm				
Resolution 1)		3	μm	$4\mu{ m m}$				
requency response (-3dB)		5 kHz						
inearity		< ±	15 <i>µ</i> m	$<\pm20\mu{ m m}$				
emperature stability		$< 1.5 \mu{ m m}$ / K $< 2 \mu{ m m}$ /			m/K			
emperature compensation			0	+70 °C				
Sensor type	unshielded							
/lin. target size (flat)			Ø 72	2 mm				
Target material ²⁾		Aluminum	Aluminum Steel		Steel			
Supply voltage			12 :	32 VDC				
Power consumption			0.6	5 W				
nalog output			0.5	. 9.5 V				
Connection		S	Supply/signal: 5-pole M12 cor	nector (cable see accessories	3)			
omporaturo rango	Storage	e -20 +70 ℃						
sinperature range	Operation	n -20 +70 °C						
Shock (DIN EN 60068-2-27)		15 g / 6 ms in 3 axes, 2 directions and 1000 shocks each						
Vibration (DIN EN 60068-2-6) 5 g / 10 500 Hz in 3 axes, 2 directions and 10 cycles each				n				
Protection class (DIN EN 60529)		IP67 (plugged)						
Veight		35 g (without nuts)						
Analog output Connection emperature range Shock (DIN EN 60068-2-27) //ibration (DIN EN 60068-2-6) Protection class (DIN EN 60529)	Operation		0.5 Supply/signal: 5-pole M12 cor -20 -20 15 g / 6 ms in 3 axes, 2 dire 5 g / 10 500 Hz in 3 axes, 2 IP67 (p	. 9.5 V inector (cable see accessories +70 °C +70 °C ctions and 1000 shocks each directions and 10 cycles each lugged)				

 $^{\rm D}$ RMS noise relates to mid of measuring range at a frequency response of 5 kHz $^{\rm 2}$ Steel: St37 steel DIN 1.0037 / aluminum: AlCuMgPb3.1645 / AlMg3

DT3001-U6-SA DT3001-U8-SA





Dimensions in mm, not to scale.

Pin assignment for power supply and signal

Pin	Assignment	Color (cable: PCx/5-M12)					
1	Supply +24 V	Brown					
2	Analog output	White					
3	GND	Blue					
4	RS485 (A+)	Black					
5	RS485 (B-)	Gray					
5-pin housing connector M12x1 View on pin side							

Measurement direction

42 Accessories

eddyNCDT

Article	Description	DT3001	DT3005	DT3060	DT3070	DT3300	DZ140	SGS
PCx/8-M12	Supply and signal cable 8-pole with M12 connector Standard length: 3 m Optionally available: 5 m/ 10 m /15 m / 10 m as drag-chain suitable variant			x	x			
PCx/5-M12	Supply and signal cable 5-pole with M12 connector Standard length: 5 m Optionally available: 20 m	x	x					
PC4701-x	Supply and signal cable 8-pole with M12 connector Standard length: 10 m Optionally available: 15 m / 10 m as drag-chain suitable variant							x
SCD2/4/RJ45	Ethernet cable 4-pole with M12 connector on RJ45 connector Standard length: 2 m			x	x			
SCAx/5	Signal cable, analog 5-pole with M16x0.75 connector Standard length: 3 m Optionally available: 6 m / 9 m					x		
SCDx/8	Signal cable for switching inputs and outputs: 8-pole with M16x0.75 connector Standard length: 0.3 m Optionally available: 1 m					x		
PSCx	Supply and synchronization cable 5-pole with M9 connector Standard length: 0.3 m Optionally available: 1 m					x		
ESCx	Synchronization cable 5-pole with M9 connector Standard length: 0.3 m Optionally available: 1 m					x		
PC140-x	Supply and signal cable 8-pole connector Standard length: 3 m Optionally available: 6 m						x	
PS2020	Power supply unit Input 100-240 VAC output 24 VDC / 2.5 A; mounting onto symmetrical standard rail 35 mm x 7.5 mm, DIN 50022	x	x	x	x	x	x	x

Sensors and Systems from Micro-Epsilon



Sensors and systems for displacement, distance and position



Optical micrometers and fiber optics, measuring and test amplifiers



Sensors and measurement devices for non-contact temperature measurement



Color recognition sensors, LED analyzers and inline color spectrometers



Measuring and inspection systems for metal strips, plastics and rubber



3D measurement technology for dimensional testing and surface inspection



MICRO-EPSILON Headquarters Koenigbacher Str. 15 · 94496 Ortenburg / Germany Tel. +49 (0) 8542 / 168-0 · Fax +49 (0) 8542 / 168-90 info@micro-epsilon.com · **www.micro-epsilon.com**