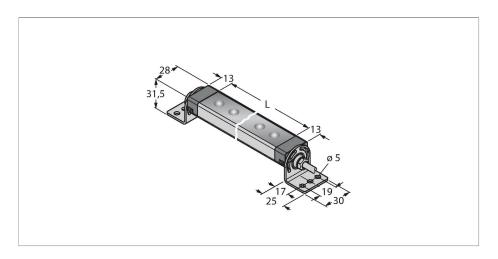


# WLS28-2XUV395-570S Work Light – Linear Light



#### Technical data

Туре	WLS28-2XUV395-570S		
ID	3096276		
Signal and display data			
Purpose	LED work light		
Function	Linear light		
Light type	UV		
Wavelength	390400 nm		
Luminous flux lumen	1300 lm		
Aperture angle degree	60 °		
Beam angle	wide beam 40-80°		
LED service life (L70)	50000 h		
Dimmable	Two-stage		
Features of color 1	UV, Permanently on		
Special features	Wash down		
Electrical data			
Operating voltage	1230 VDC		
DC rated operational current	≤ 1360 mA		
Input power	16.32 W		
Mechanical data			
Cascadable	No		
Design	Rectangular, WLS28-2		
Dimensions	605.5 x 28 x 20.9 mm		
Housing material	Metal, AL		
Window material	Polycarbonate, clear		
Electrical connection	Cable, 2 m, PVC		
Number of cores	3		
Ambient temperature	-40+70 °C		

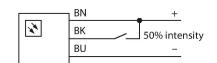


#### **Features**

- ■Light beam: 570mm
- Operating voltage: 12...30 VDC
- Protection class: IP67 / IP69K
- Color: ultraviolet ■ Cable, PVC, 2 m
- ■SMBWLS28RA mounting bracket included

in delivery

## Wiring diagram



## Functional principle

The low-energy LED work lights are ideally suited for industrial applications. The color temperature is between 6,000 and 7,100 Kelvin (cool white). Depending on the model, the luminous flux is 325 or 2600 lumen. Some work lights are switched on/off via supply power (10...30 VDC) and some types by means of a button directly at the LED lamp. In addition, the LED can be dimmed to 50% of its light output by activating a high signal on PIN 4, or for the variants with a switch, by means of a further switch position. On some models the light output is continuously dimmable via a PWM signal on pin 4. Cascadable variants are also available. Variants with a clear or diffuse plastic windows, as well as with an aperture angle of 25°

Application note:


Cascading with 12 V supply allows total light length of 1.4 m. Cascading with 24 V supply allows total light length of 3.0 m. Cascading with 30 V supply allows total light length of 3.1 m



## Technical data

Storage temperature	-40+70 °C	
Relative humidity	090 %	
Protection class	IP65 IP67 IP69	
Tests/approvals		
Approvals	CE, UL	

At 50% light intensity, the length specifications should be doubled.

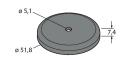


Light	Typical Current		Max. Current	
Length	12 VDC	24 VDC	30 VDC	Α
145 mm	0.33 A	0.15 A	0.12 A	0.4
285 mm	0.66 A	0.30 A	0.24 A	0.8
430 mm	1.01 A	0.46 A	0.36 A	1.2
570 mm	1.36 A	0.61 A	0.48 A	1.6
710 mm	1.75 A	0.77 A	0.60 A	2.0
850 mm	2.13 A	0.92 A	0.73 A	2.4
990 mm	2.59 A	1.08 A	0.85 A	2.8
1130 mm	3.04 A	1.24 A	0.97 A	3.2


3015764

#### Accessories

SMBWLSMAG	3019574	SMBWLS28RA



Mounting bracket, angled, metal, for WLS28 work lights, 5 mm drill holes, screw set included



Snap bracket for mounting WLS28 work lights

