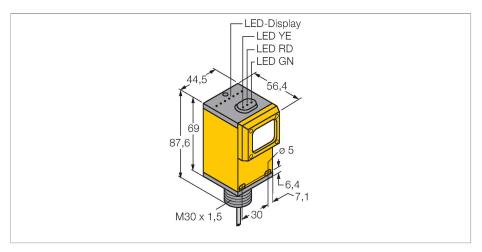
# Q45VR2R | 05-05-2021 23-03 | Technical modifications reserved

# Q45VR2R Photoelectric Sensor – Opposed Mode Sensor (Emitter/ Receiver)





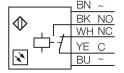
Туре	Q45VR2R
ID no.	3035443
Optical data	
Function	Opposed mode sensor
Operating mode	Receiver
Range	060000 mm
Electrical data	
Operating voltage	90250 VAC
No-load current	≤ 50 mA
Output function	Complementary contact, Relay output
Readiness delay	≤ 100 ms
Response time typical	< 15 ms
Setting option	Potentiometer
Machaniaal data	
Mechanical data	
Design	Rectangular, Q45
	Rectangular, Q45 Ø 30 x 56.4 x 44.5 x 87.6 mm
Design	
Design Dimensions	Ø 30 x 56.4 x 44.5 x 87.6 mm
Design Dimensions Housing material	Ø 30 x 56.4 x 44.5 x 87.6 mm  Plastic, Thermoplastic material
Design Dimensions Housing material Lens	Ø 30 x 56.4 x 44.5 x 87.6 mm  Plastic, Thermoplastic material plastic, Acrylic
Design Dimensions Housing material Lens Electrical connection	Ø 30 x 56.4 x 44.5 x 87.6 mm  Plastic, Thermoplastic material plastic, Acrylic  Cable, 2 m, PVC
Design Dimensions Housing material Lens Electrical connection Number of cores	Ø 30 x 56.4 x 44.5 x 87.6 mm  Plastic, Thermoplastic material plastic, Acrylic  Cable, 2 m, PVC
Design  Dimensions  Housing material  Lens  Electrical connection  Number of cores  Core cross-section	Ø 30 x 56.4 x 44.5 x 87.6 mm  Plastic, Thermoplastic material plastic, Acrylic  Cable, 2 m, PVC  5  0.34 mm²
Design  Dimensions  Housing material  Lens  Electrical connection  Number of cores  Core cross-section  Ambient temperature	Ø 30 x 56.4 x 44.5 x 87.6 mm  Plastic, Thermoplastic material plastic, Acrylic  Cable, 2 m, PVC  5  0.34 mm²  -40+70 °C
Design  Dimensions  Housing material  Lens  Electrical connection  Number of cores  Core cross-section  Ambient temperature  Protection class	Ø 30 x 56.4 x 44.5 x 87.6 mm  Plastic, Thermoplastic material plastic, Acrylic  Cable, 2 m, PVC  5  0.34 mm²  -40+70 °C  IP67
Design  Dimensions  Housing material  Lens  Electrical connection  Number of cores  Core cross-section  Ambient temperature  Protection class  Special features	Ø 30 x 56.4 x 44.5 x 87.6 mm  Plastic, Thermoplastic material plastic, Acrylic  Cable, 2 m, PVC  5  0.34 mm²  -40+70 °C  IP67  keep/defer



### **Features**

- Cable, PVC, 2 m
- ■Protection class IP67
- Sensitivity adjusted via potentiometer
- Operating voltage: 90...250 VAC
- Relay output, changeover (SPDT)
- Light or dark operation, adjusted via selector switch

### Wiring diagram



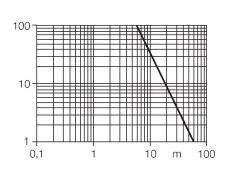
# Functional principle

Opposed mode sensors consist of an emitter and receiver. They are installed opposite each other so that the light from the emitter is aimed directly at the receiver. When an object interrupts or weakens the light beam, the sensor switches. Opposed mode sensors are the most reliable photoelectric sensors for detection of opaque targets. An excellent contrast between light and dark conditions and an extremly high excess gain are typical of this sensing mode, thus allowing operation over larger distances and under difficult conditions. Excess gain curve Excess gain in relation to the distance



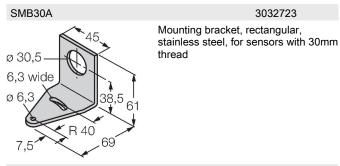
## Technical data

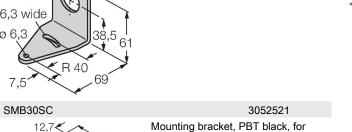
Error indication	LED, green
Excess gain indication	LED, red
Tests/approvals	
MTTF	67 years acc. to SN 29500 (Ed. 99) 40 °C
Approvals	CE, cURus, CSA



### Accessories

M30 x 1,5





sensors with 30 mm thread, rotatable



3011185 Mounting bracket, stainless steel, for M10 x 1.5 thread, thread length 30