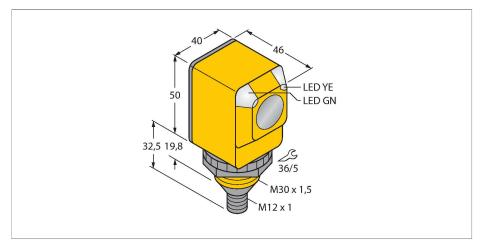
Q403EQ20 Photoelectric Sensor – Opposed Mode Sensor (Emitter)



Technical data

Туре	Q403EQ20	
ID no.	3034418	
Optical data		
Function	Opposed mode sensor	
Operating mode	Emitter	
Light type	IR	
Wavelength	950 nm	
Range	060000 mm	
Electrical data		
Operating voltage	20250 VAC	
Readiness delay	≤ 100 ms	
Mechanical data		
Design	Rectangular, Q40	
Dimensions	Ø 30 x 46 x 40.1 x 82.5 mm	
Housing material	Plastic, Thermoplastic material	
Lens	plastic, Polycarbonate	
Electrical connection	Connectors, 7/8", PVC	
Number of cores	3	
Ambient temperature	-40+70 °C	
Protection class	IP69	
Special features	Encapsulated Wash down	
Power-on indication	LED, Green	
Excess gain indication	LED	
Tests/approvals		
Approvals	CE, UL, CSA	

Features

- ■M12 × 1 Micro male connector (AC), 4-pin
- Protection classes IP67/IP69K
- ■Ambient temperature: -40 °C...+70 °C
- Operating voltage: 20...250 VAC

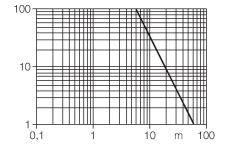
Wiring diagram

ĺ	^	IRN	
	4D		
	•		
	<i>K</i> .	L	NI
	<u></u>	BU	IN

Functional principle

Opposed mode sensors consist of an emitter and receiver. They are installed opposite to each other so that the light from the emitter is aimed directly at the receiver. When an object interrupts or weakens the light beam, the sensor switches. Opposed mode sensors are the most reliable photoelectric sensors for detection of opaque targets. The excellent light/dark contrast and the high excess gain allow operation over larger distances and under difficult conditions.

Excess gain curve Excess gain in relation to the distance





Accessories

© 30,5 6,3 wide Ø 6,3 R 40

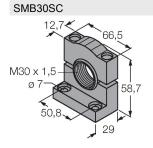
3032723

Mounting bracket, rectangular, stainless steel, for sensors with 30mm thread



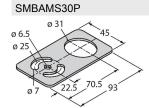
3011185

Mounting bracket, stainless steel, for M10 x 1.5 thread, thread length 30 mm $\,$



3052521

Mounting bracket, PBT black, for sensors with 30 mm thread, rotatable



3073135

Mounting bracket, stainless steel, for sensors with 30 mm thread