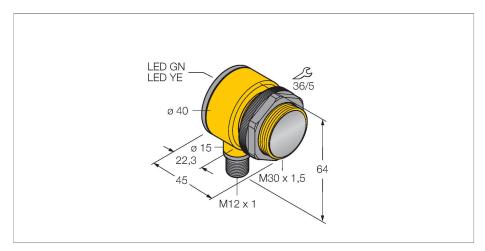


T30SN6RQ Photoelectric Sensor – Opposed Mode Sensor (Receiver)





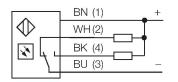
Туре	T30SN6RQ		
ID no.	3033443		
Optical data			
Function	Opposed mode sensor		
Operating mode	Receiver		
Range	060000 mm		
Electrical data			
Operating voltage	1030 VDC		
No-load current	≤ 25 mA		
Short-circuit protection	yes / Cyclic		
Reverse polarity protection	yes		
Output function	Connection programmable, NPN		
Switching frequency	≤ 160 Hz		
Readiness delay	≤ 100 ms		
Response time typical	< 3 ms		
Overcurrent release	> 220 mA		
Mechanical data			
Design	Rectangular with thread, T30		
Dimensions	Ø 30 x 45 x 40 x 64 mm		
Housing material	Plastic, Thermoplastic material		
Lens	plastic, Acrylic		
Electrical connection	Connectors, M12 × 1, PVC		
Number of cores	4		
Ambient temperature	-40+70 °C		
Protection class	IP69		
Special features	Encapsulated Wash down		

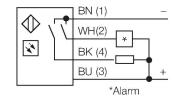


Features

- ■M12 × 1 male connector, 4-pin
- Protection classes IP67/IP69K
- ■Ambient temperature: -40 °C...+70 °C
- Selectable light/dark operation or light operation with alarm function
- ■Operating voltage: 10...30 VDC
- ■NPN switching output, changeover

Wiring diagram

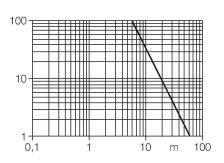




Functional principle

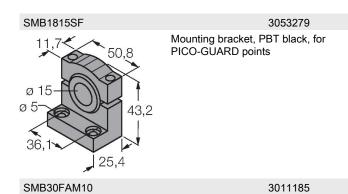
Opposed mode sensors consist of an emitter and receiver. They are installed opposite each other so that the light from the emitter is aimed directly at the receiver. When an object interrupts or weakens the light beam, the sensor switches. Opposed mode sensors are the most reliable photoelectric sensors for detection of opaque targets. An excellent contrast between light and dark conditions and an extremly high excess gain are typical of this sensing mode, thus allowing operation over larger distances and under difficult conditions. Excess gain curve Excess gain in relation to the distance

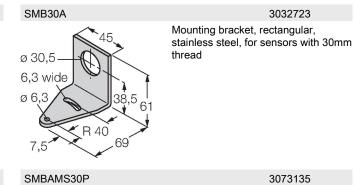
Power-on indication	LED, Green	
Switching state	LED, Yellow	
Error indication	LED, green, Flashing	
Excess gain indication	LED	
Alarm display	LED yellow Flashing	
Tests/approvals		
Approvals	CE, UL, CSA	



Accessories

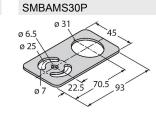
Technical data







Mounting bracket, stainless steel, for M10 x 1.5 thread, thread length 30



Mounting bracket, stainless steel, for sensors with 30 mm thread

Accessories

Dimension drawing	Туре	ID no.	
M12x1 e15 14 +11.5 +	RKC4.4T-2/TEL	6625013	Connection cable, female M12, straight, 4-pin, cable length: 2 m, sheath material: PVC, black; cULus approval; other cable lengths and qualities available, see www.turck.com
0 15 M12 x 1 26.5 32	WKC4.4T-2/TEL	6625025	Connection cable, female M12, angled, 4-pin, cable length: 2 m, sheath material: PVC, black; cULus approval; other cable lengths and qualities available, see www.turck.com

Hans Turck GmbH & Co. KG | 45466 Mülheim an der Ruhr, Germany | T +49 208 4952-0 | F +49 208 4952-264 | more@turck.com | www.turck.com 2|2