

# S303EQ3 Photoelectric Sensor – Opposed Mode Sensor (Emitter)

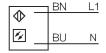
Technical data	
Туре	S303EQ3
ID no.	3036905
Optical data	
Function	Opposed mode sensor
Operating mode	Emitter
Light type	IR
Wavelength	950 nm
Range	060000 mm
Electrical data	
Operating voltage	20250 VAC
Readiness delay	≤ 100 ms
Mechanical data	
Design	Threaded barrel, S30
Dimensions	Ø 30 x 89.4 mm
Housing material	Plastic, Thermoplastic material
Lens	plastic, Acrylic
Electrical connection	Connectors, M12 × 1, PVC
Number of cores	5
Ambient temperature	-40+70 °C
Protection class	IP69
Special features	Encapsulated Wash down
Power-on indication	LED, Green
Excess gain indication	LED
Tests/approvals	
Approvals	CE, UL, CSA



#### **Features**

- Male ½ ", 4-pin
- Protection classes IP67/IP69K
- ■Ambient temperature: -40...+70 ° C
- Operating voltage: 20...250 VAC

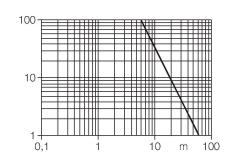
### Wiring diagram



#### Functional principle

Opposed mode sensors consist of an emitter and receiver. They are installed opposite to each other so that the light from the emitter is aimed directly at the receiver. When an object interrupts or weakens the light beam, the sensor switches. Opposed mode sensors are the most reliable photoelectric sensors for detection of opaque targets. The excellent light/dark contrast and the high excess gain allow operation over larger distances and under difficult conditions.

Excess gain curve Excess gain in relation to the distance





#### Accessories

## SMB30A Ø 30,5 6,3 wide Ø 6,3 7,5 R 40 69

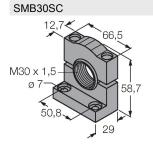
3032723

Mounting bracket, rectangular, stainless steel, for sensors with 30mm thread



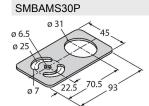
3011185

Mounting bracket, stainless steel, for M10 x 1.5 thread, thread length 30 mm



3052521

Mounting bracket, PBT black, for sensors with 30 mm thread, rotatable



3073135

Mounting bracket, stainless steel, for sensors with 30 mm thread