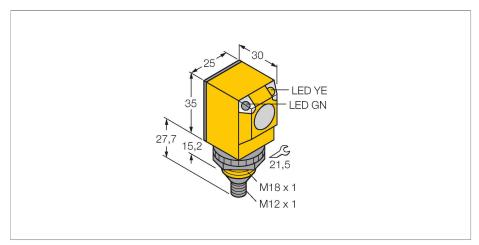


Q25SP6RQ Photoelectric Sensor – Opposed Mode Sensor (Receiver)





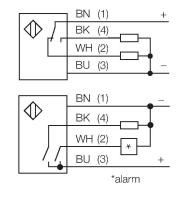
Туре	Q25SP6RQ
ID no.	3031937
Optical data	
Function	Opposed mode sensor
Operating mode	Receiver
Range	020000 mm
Electrical data	
Operating voltage	1030 VDC
No-load current	≤ 25 mA
Short-circuit protection	yes / Cyclic
Reverse polarity protection	yes
Output function	Connection programmable, PNP
Switching frequency	≤ 160 Hz
Readiness delay	≤ 100 ms
Response time typical	< 3 ms
Overcurrent release	> 220 mA
Mechanical data	
Design	Rectangular, Q25
Dimensions	Ø 18 x 30 x 25 x 62.7 mm
Housing material	Plastic, Thermoplastic material
Lens	plastic, Polycarbonate
Electrical connection	Connectors, M12 × 1, PVC
Number of cores	4
Ambient temperature	-40+70 °C
Protection class	IP69
Special features	Chemical-resistant Encapsulated Wash down



Features

- ■M12 × 1 male connector, 4-pin
- Protection classes IP67/IP69K
- ■Ambient temperature: -40 °C...+70 °C
- Selectable light/dark operation or light operation with alarm function
- ■Operating voltage: 10...30 VDC
- ■PNP switching output, changeover

Wiring diagram

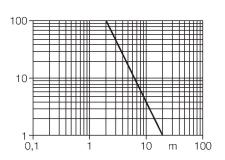


Functional principle

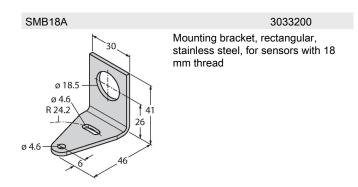
Opposed mode sensors consist of an emitter and receiver. They are installed opposite each other so that the light from the emitter is aimed directly at the receiver. When an object interrupts or weakens the light beam, the sensor switches. Opposed mode sensors are the most reliable photoelectric sensors for detection of opaque targets. An excellent contrast between light and dark conditions and an extremly high excess gain are typical of this sensing mode, thus allowing operation over larger distances and under difficult conditions. Excess gain curve Excess gain in relation to the distance

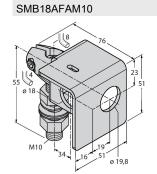
Technical data

Power-on indication	LED, Green		
Switching state	LED, Yellow		
Error indication	LED, green, Flashing		
Excess gain indication	LED		
Alarm display	LED yellow Flashing		
Tests/approvals			
Approvals	CE, UL, CSA		

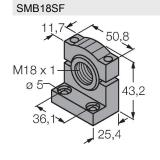


Accessories





3012558 Mounting bracket, material VA 1.4401, for M10 x 1.5 thread, thread length 18 mm



Mounting bracket, PBT black, for sensors with 18 mm thread, rotatable

3052519

Accessories

Dimension drawing	Type	ID no.	
M12×1 0 15 5 14 + 11.5 + 42 50 50	RKC4.4T-2/TEL	6625013	Connection cable, female M12, straight, 4-pin, cable length: 2 m, sheath material: PVC, black; cULus approval; other cable lengths and qualities available, see www.turck.com
0 15 M12x1 26.5 14	WKC4.4T-2/TEL	6625025	Connection cable, female M12, angled, 4-pin, cable length: 2 m, sheath material: PVC, black; cULus approval; other cable lengths and qualities available, see www.turck.com